Professionalism • Compensation • Respect Early Childhood Workforce



17th Annual Summer Institute on Early Childhood Development
The Early Years: From Disruption to Recovery and Beyond

Kerry McCuaig, Fellow Early Childhood Policy

Atkinson Centre, University of Toronto

June 2, 2021

The Early Childhood Workforce

Total EC Canadian Workforce - 202,765

Employed - 193,555

Unemployed - 7,715

PROFESSIONALISM

RATIO OF QUALIFIED ECES TO UNQUALIFED STAFF IN PRESCHOOL AGE GROUPS IN REGULATED CHILD CARE



- a Two of three staff must hold qualifications for groups of 24; one of two must hold qualifications for groups of 16.
- b Two of three staff must hold qualifications for groups of 9–12 children in centres serving children from 0 to <36 months; one of two staff must hold qualifications in centres serving children from 36 months to age 5.



Additional qualifications for child care supervisors

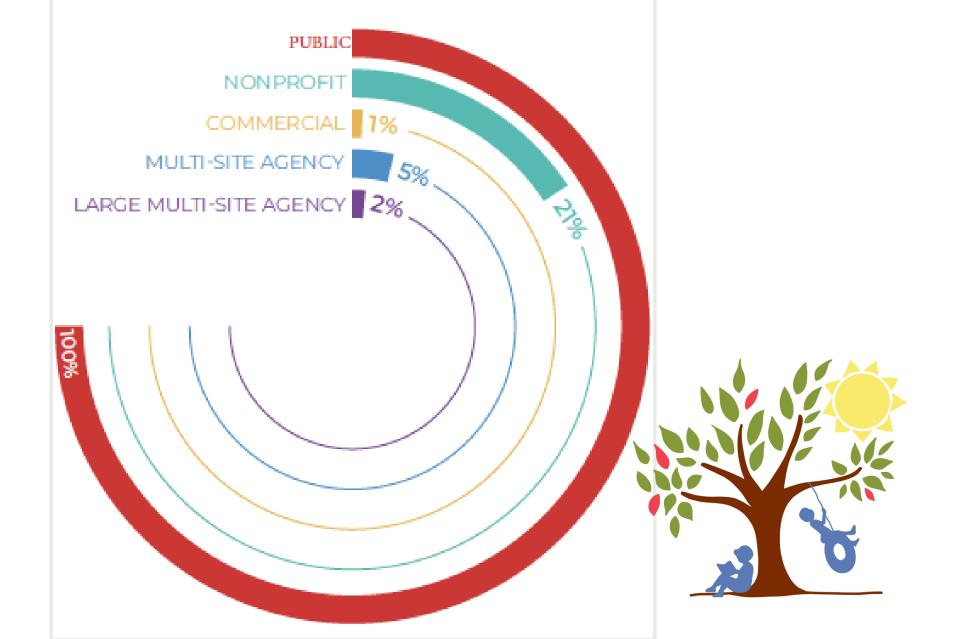
P/T	SUPERVISOR	DIRECTOR
PE	2 YR DIPLOMA + 3,500 hours experience	Pending ECE Degree
NS	2 YR DIPOMA	Pending ECE Degree
MB	2 YR DIPLOMA + Management specialty	
SK	2 YR DIPLOMA	
AB	2 YR DIPLOMA + Supervisor certificate	
NL	2 YR DIPLOMA + 2 YRS experience	
ON	2 YR DIPLOMA + 2 YRS experience	



PROFESSIONAL RECOGNITION

Most jurisdictions require some form of professional certification, which must be renewed on a regular basis, with the exception of AB, QC, NB, NU, NT

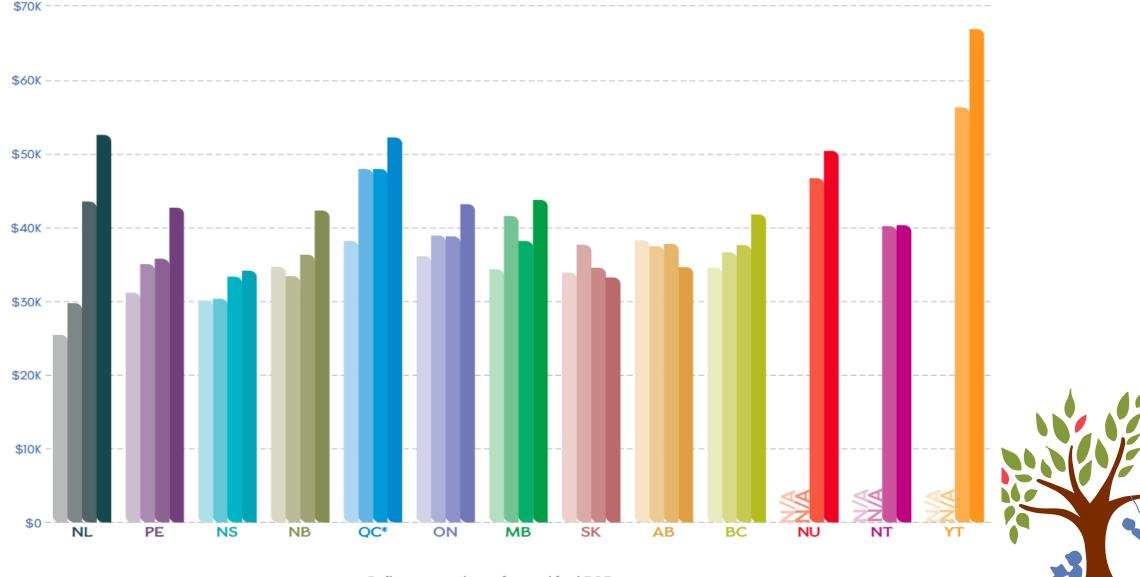
RATES OF UNIONIZATION BY CENTRE TYPE



COMPENSATION

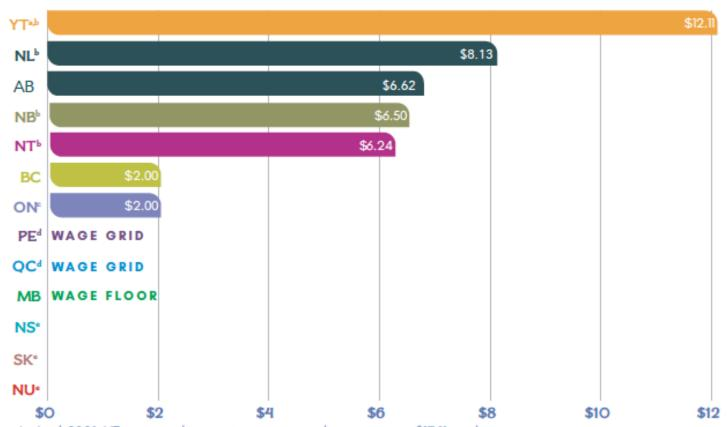
CHANGE IN ECE SALARIES

2011 • 2014 • 2017 • 2020



Reflects top salaries for qualified ECEs.

MAXIMUM HOURLY WAGE SUPPLEMENT FOR EARLY CHILDHOOD EDUCATORS



- a In April 2021, YT increased its maximum wage enhancement to \$17.11 per hour
- b The amount of the wage enhancement reflects the qualification level of the educator
- c Educators earning more than \$27.47 per hour do not receive the wage enhancement
- d Wage grids are in EYCs (PE) and CPEs (QC) only
- e Wage support may be included within operating grants



WAGE GRID FOR CENTRE DE LA PETITE ENFANCE (QUEBEC)

10 Year Wage Grid

- Qualified educators: \$19 \$25.19/ hour
- Unqualified: \$16.77 \$25.18/ hour. (14 year)
- Pedagogues: \$20.14 \$26.69/ hour
- Aides: \$16.16 \$17.75/ hour
- Cooks: \$17.68 \$20.67/ hour
- Administrators: \$19 \$25.18/ hour
- Receptionist. 16.24 \$18.31 / hour

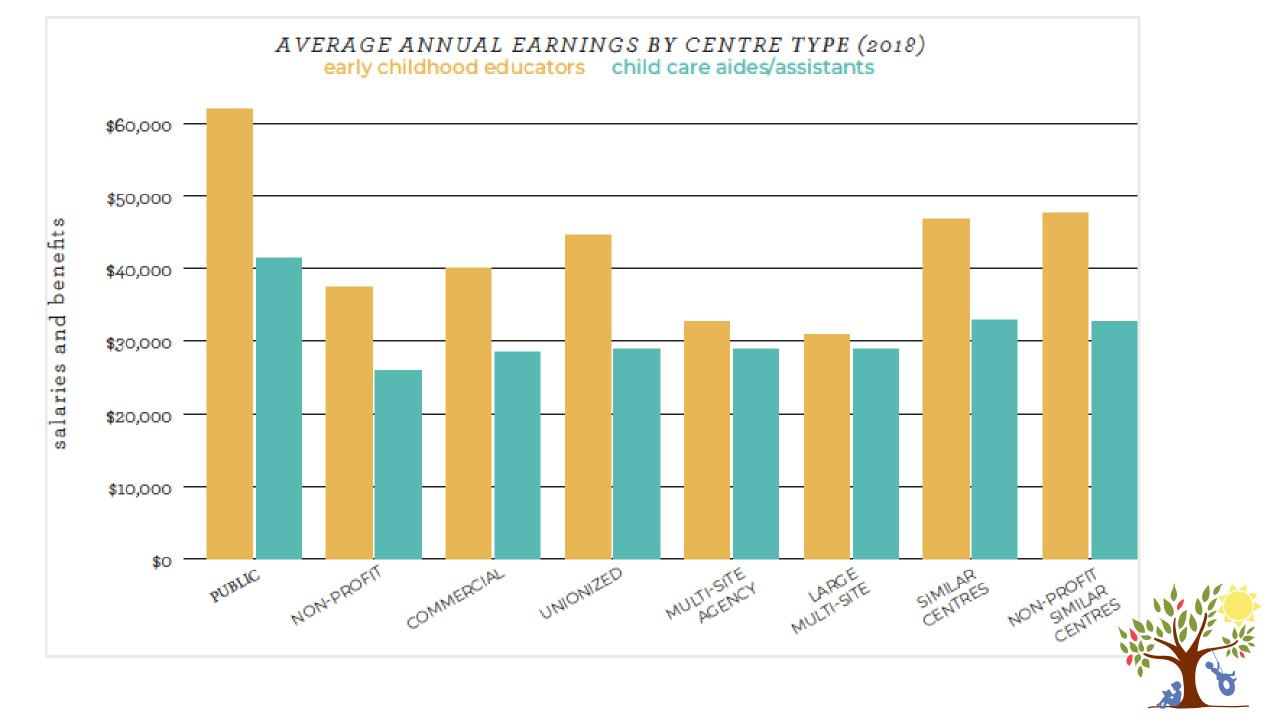
Median wage wage for all regulated child care settings. \$19.40

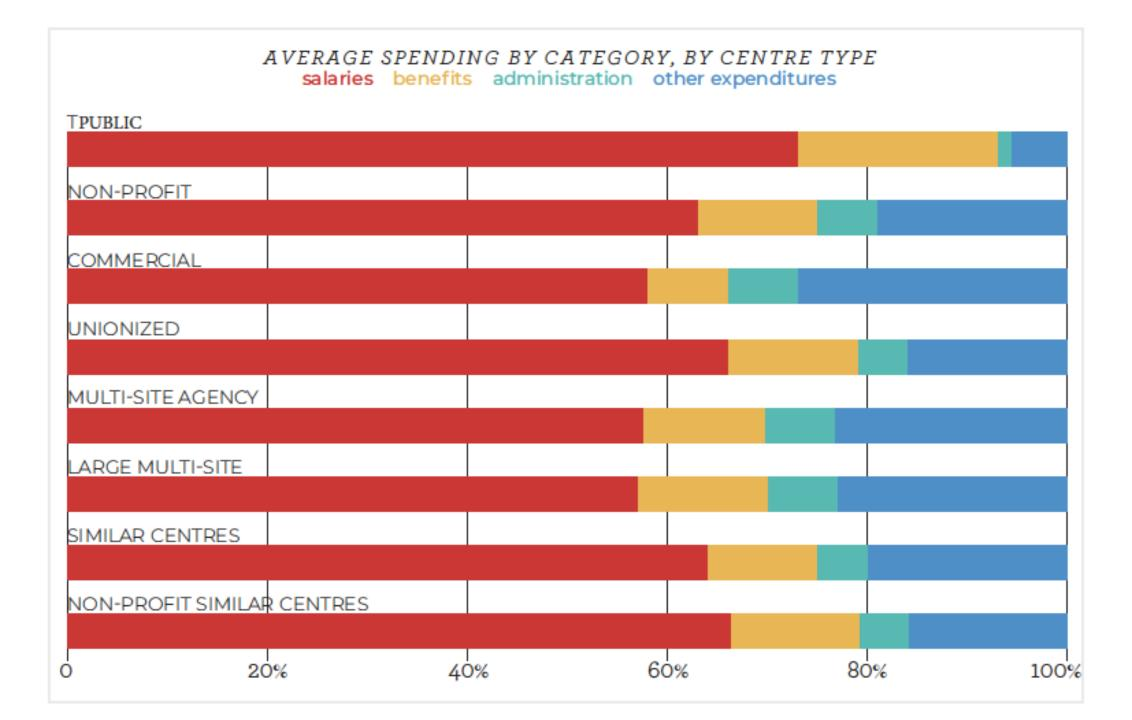
ECE SALARIES AS A PERCENT OF TEACHER SALARIES 2011 • 2014 • 2017 • 2020



EC EARNINGS COMPARED TO SIMILAR NON-STEM OCCUPATIONS

OCCUPATION CLASSIFICATION	WORKFORCE SIZE	MEDIAN EMPLOYMENT INCOME	AVERAGE EMPLOYMENT INCOME
21 Paraprofessional occupations in legal, social, community and education services	438,670	29,432	31,829
4211 Paralegal and related occupations	29,255	46,555	49,046
4212 Social and community service workers	147,310	37,755	38,503
4214 Early childhood educators and assistants	202,765	24,613	25,367
4215 Instructors of persons with disabilities	21,645	39,412	38,926
4216 Other instructors	29,385	11,630	21,442





YEARS OF SERVICE FOR TELCCS EMPLOYEES BY POSITION supervisors early childhood educat or child care aide 50 40 -30 years AVERAGE MEDIAN MIN MAX



RESPECT

TAKING THE JOB HOME

On average educators working in centres put in 1.75 hours per week unpaid overtime at the centre and an additional 2 hours preparing work-related materials at home.

Employers 29% said their centres offered paid time to communicate

with parents and 50% offered regular paid preparation time



Saulnier & Frank, 2019,p.21

CENTRE SURVEYS

- 82% of the employers trouble recruiting and retaining qualified staff in the past year
- 62% of centres had to recruit staff in the last two years. 30% had hiring difficulties, 6% had unfilled vacancies lasting over four months.

STAFF SURVEYS

Wages

- 22% thought that their pay was fair
- 67% felt that their salary does not adequately reflect their work

Respondents who resigned from a child care position

- 19% lack of promotion
- 34% culture/quality in the centre
- 32% poor management
- 24% couldn't reconcile with their own child care needs

TALE OF TWO OPPORTUNTIES

Almost half of the 53,000 educators registered with Ontario's College of ECEs do not work in licensed child care.

Nova Scotia's universal pre-primary school program, recruited half its workforce from certified ECEs who returned to the profession. Many moved back to N.S. to work in the program.